ZANEEN.

LUOMU 1 SURFACE

D72023-

base number Finish Options

1. To build a product code in our configurator select the specify button on the base model # product page

2. To build a manual product code on this datasheet choose from the options listed below in blue font and add the suffix to the base model #

GENERAL

Series: Luomu	
Subseries: Luomu 1	
Brand: Tunto	
Division: Design	
Mounting Type: Surface	
Mounting Location: Wall / Ceiling	
Subcategory: Ambient	
PHYSICAL	
Shape: Round	
Diameter (mm): 110	
Diameter (in): 4 ⁵ / ₁₆	
Height (mm): 152	
Depth (mm): 40	
Height (in): 6	
Depth (in): $1^{9}/_{16}$	
Light Distribution: Direct	
Diffuser: PMMA - Opal	
Fixture Finish: WHI / BLK	
Fixture Material: Metal with Plywood / Laminate / Glass	

ELECTRICAL

Lamp Type: LED
Input Wattage (W): 5
Total Output Wattage (W): 4
Dimming: Tri-Mode (Non-Dimming and Phase Dimming (120Vac only) and 0-10V Dimming)
Driver Included: Yes
Driver Location: Integrated
Driver Type: Constant Current - Universal
Driver Class: Class 2
Input Voltage (V): 120 - 277
Constant Current (MA): 350

LED

Color Temperature (°K): 3000
Max. Delivered Lumen (lm): 150
Nominal Lumen (lm): 200
CRI: >97 CRI
Lamp Life (hrs): 50000
OPTICAL

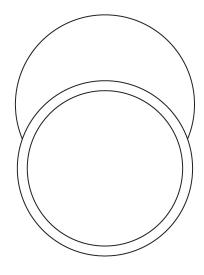
RATINGS AND CERTIFICATIONS

INATIMOS AND	CERTIFICATION	5
Cortified Due C	ortified for North	Amorica

Certified By: Certified for North American Standards	
IP rating: IP20	







Ø110mm 4 5/16"

Available for International specifications by adding 'INT' at the end of the existing Model #. For assistance on 'custom' specifications, contact zteam@zaneen.com.

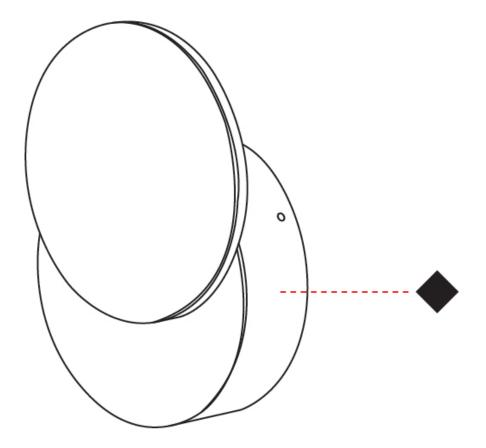
In a constant effort to supply the best product, we reserve the right to change specifications or materials without notice. The most recent specification sheets are found at zaneen.com



LUOMU 1 SURFACE

D72023-

PROJECT			
ТҮРЕ			
SPECIFIER			
QUANTITY			
DATE			



Available for International specifications by adding 'INT' at the end of the existing Model #. For assistance on 'custom' specifications, contact zteam@zaneen.com.

ZANEEN.

-

LUOMU 2 SURFACE

D72024-

IS
1

1. To build a product code in our configurator select the specify button on the base model # product page

2. To build a manual product code on this datasheet choose from the options listed below in blue font and add the suffix to the base model #

GENERAL

VENERAL	
Series: Luomu	
Subseries: Luomu 2	
Brand: Tunto	
Division: Design	
Mounting Type: Sur	face
Mounting Location:	Wall / Ceiling
Subcategory: Ambi	ent
PHYSICAL	
Shape: Round	
Diameter (mm): 172	2
Diameter (in): 6 ¾	
Height (mm): 172	
Depth (mm): 45	
Height (in): 6 ¾	
Depth (in): 1 ¾	
Light Distribution: [Direct
Diffuser: PMMA - Op	pal
Fixture Finish: WHI	/ BLK / OAK / BLU / GRN / GRY
Holder Finish: WHI	/ BLK
Fixture Material: Me	etal with Plywood / Laminate / Glass
ELECTRICAL	
Lamp Type: LED	
Input Wattage (W):	5
Total Output Watta	ge (W): 4
·	(Non-Dimming and Phase Dimming (120Vac only)
Driver Included: Yes	
Driver Location: Int	egrated
Driver Type: Consta	nt Current - Universal
Driver Class: Class 2	2
Input Voltage (V): 12	20 - 277
Constant Current (M	ЛА): 350
LED	

Color Temperature (°K): 3000	
Max. Delivered Lumen (lm): 150	
Nominal Lumen (lm): 200	
CRI: >97 CRI	
Lamp Life (hrs): 50000	

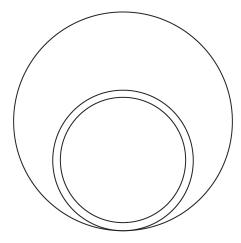
OPTICAL

RATINGS AND CERTIFICATIONS

Certified By: Certified for North American Standards	
IP rating: IP20	

DATE			
QUANTITY			
SPECIFIER			
TYPE			
PROJECT			





Ø250mm 9¹³/₁₆"

Zaneen Group Inc. © 2024, T 1800-388-3382, F 416-247-9319, www.zaneen.com

Available for International specifications by adding 'INT' at the end of the existing Model #. For assistance on 'custom' specifications, contact zteam@zaneen.com.

In a constant effort to supply the best product, we reserve the right to change specifications or materials without notice. The most recent specification sheets are found at zaneen.com

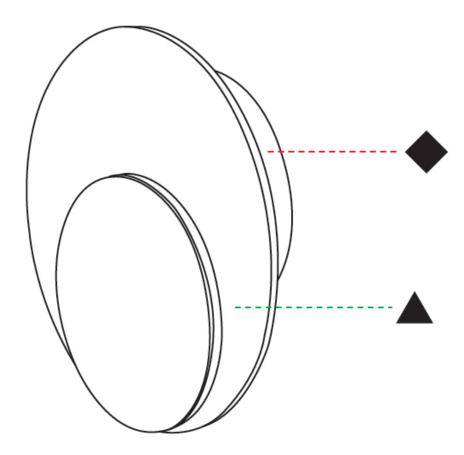


LUOMU 2 SURFACE

D72024-

PROJECT

PROJECT		
ТҮРЕ		
SPECIFIER		
QUANTITY		
DATE		



Available for International specifications by adding 'INT' at the end of the existing Model #. For assistance on 'custom' specifications, contact zteam@zaneen.com.



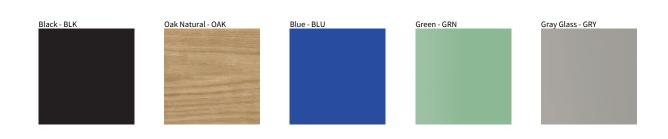
LUOMU COLOR FINISH CHART

PROJECT

PROJECT		
ТҮРЕ		
SPECIFIER		
QUANTITY		
DATE		
-		

Fixture Finish

White - WHI



Holder Finish





Digital: Not all screens are calibrated the same, and therefore, colors will appear differently between screens.

Physical: When texture is involved, there will be variations in color, character and tone within a product series and between product families.

Wood is a living, organic material. Hence, the patterns and hues can very, and can change as the material ages. We are not responsible for any natural material transformation and development.

D

Available for International specifications by adding 'INT' at the end of the existing Model #. For assistance on 'custom' specifications, contact zteam@zaneen.com. In a constant effort to supply the best product, we reserve the right to change specifications or materials without notice. The most recent specification sheets are found at zaneen.com

ZANEEN.

LUOMU

1

1

Î

->

 \mathbb{Y}

Ä

Ă

9

5

d

(++) M

Î

€

T

У

2

0

2

LEGEND

PROJECT

TYPE

SPECIFIER QUANTITY

DATE

special LED (upon request) RGB, RGBW, tunable, gold+, meat+, art+, fashion+ floor-mounted Y pivotable 0 wall and ceiling: recessed and surface mounted rotating warm dim / natural dimming LED Œ illuminate tilted ceiling-mounted and wall-mounted rechargeable battery powered Ø Ţ wall-mounted color of suspension cable fixture with natural vivid LED (upon request) 1 omni-directional light distribution 1 CRI length of suspension cable color rendering index direct light distribution Δ reflector degree selection °K color temperature direct/indirect light distribution s s LM) super spot lumen (luminous flux) Å LM indirect light distribution lens efficacy (lumens per watt) asymmetric light distribution Q UGR Unified Glare Rating (UGR) range from 5-40 lens pack 0 ÷ marine grade (AISI 316 stainless steel) aura light distribution shine ring round wall or ceiling cut-out lacksquareintegrated shine ring with diffuser 1 walk on square wall or ceiling cut-out ĥ free individual colors 01-29 . drive on individual colors: 00 (free of charge), 01-25 (extra Ċ DSC the supplied jig specifies the cutout dimensions Dark Sky Compliance charge) Americans with Disabilities Act (less than 4" off the wall located between 27"-84" from floor) minimum distance (meters) lamp - object luminaire part to be colored (F1) Ġ • lamp protected against explosion recessed depth luminaire part to be colored (F2) blown glass using traditional methods by master ceiling thickness in mm luminaire part to be colored (F3) A glass blower ceiling thickness selection luminaire part to be colored (F4) 1) acoustic material dimmable DP (phase), DV (0-10V), DD (dali), DS (step-dim) luminaire part to be colored (F5) protection class I, protection insulation included or excluded LED driver/transformer/ control gear color of 3-circuit adaptor protection class II, protection insulation \odot indirect diffuser 1 separately switchable ETL Certified to UL and CSA Standards sensor D direct diffuser 6 UL Certified to UL and CSA Standards

IP RATING

remote control

available upon request

IP20	protected against ingress of solid bodies greater than 12.5mm (finger)
IP33	protected against ingress of solid bodies greater than 2.5mm protected against sprays of water up to 60 degrees from the vertical (rain)
IP40	protected against ingress of solid bodies greater than 1mm (wire) no protection against the ingress of moisture
IP43	protected against ingress of solid bodies greater than 1mm (wire) protected against sprays of water up to 60 degrees from the vertical (rain)
IP44	protected against ingress of solid bodies greater than 1mm (wire) protected against water splashed from all directions
IP54	protected against limited ingress of dust (wet rooms/covered outdoor areas) protected against water splashed from all directions
IP65	protected against ingress of dust protected against jets of water
IP66	protected against ingress of dust protected against powerful jets of water or heavy seas
IP67	protected against ingress of dust protected against immersion of water between 15cm - 1m for 30 minutes
IP68	protected against ingress of dust protected against immersion of water under pressure for long periods

IK RATING

SP

(Z)

КО1	protected against 0.14 joules impact (equivalent to 0.25kg mass dropped from 56mm above the surface)
IK02	protected against 0.2 joules impact (equivalent to 0.25kg mass dropped from 80mm above the surface)
КОЗ	protected against 0.35 joules impact (equivalent to 0.25kg mass dropped from 140mm above the surface)
IK04	protected against 0.5 joules impact (equivalent to 0.25kg mass dropped from 200mm above the surface)
КО5	protected against 0.7 joules impact (equivalent to 0.25kg mass dropped from 280mm above the surface)
КОб	protected against 1 joules impact (equivalent to 0.25kg mass dropped from 400mm above the surface)
IK07	protected against 2 joules impact (equivalent to 0.5kg mass dropped from 400mm above the surface)
КОВ	protected against 5 joules impact (equivalent to 1.7kg mass dropped from 300mm above the surface)
1609	protected against 10 joules impact (equivalent to 5.0kg mass dropped from 200mm above the surface)
IK10	protected against 20 joules impact (equivalent to 5.0kg mass dropped from 400mm above the surface)

CSA Certified to UL and CSA Standards

Certified for North American Standards

 \odot

U

accessory

ball-proof (upon request)